



Distance strap 20124-xx | 20124-10 | 201245-xx

User manual



ContentENGLISHUser Manual3Compliances and Standards4Intended use4Technical specifications4

Use Inspection 5

7

User Manual



Important!

You must read the user manual for your device prior to usage. Keep this booklet and information handy for future use.

Symbols

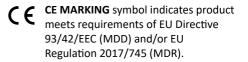


WARNING symbol indicates a potentially hazardous situation which, if not avoided, could result in serious injury to the user or damage to property and/or the device itself.



INFORMATION symbol indicates recommendations and information for proper, trouble-free usage.

WEIGHT CAPACITY symbol indicates maximum user weight for the product. Do not exceed this weight in any circumstance.



MD MEDICAL DEVICE symbol indicates that the product is a medical device according to the definition of medical device in EU Directive 93/42/ EEC (MDD) and/or EU Regulation 2017/745 (MDR).



RECYCLE according to local regulations.

READ INSTRUCTIONS and ensure you fully understand them before using this product.



Product modification is not permitted. Before use, always check that the product is not damaged or worn.

Human Care's products are continuously being developed and updated to provide our customers with the highest quality. We reserve the right to make design changes without prior notice.

Always make sure that you have the most recent version of the manual which is available for downloading from our website at www.humancaregroup.com. Contact your local distributor if you have any questions about the product and its use.

Notice to user/patient in case of serious incident

Any serious incident that has occurred in relation to the product, should be reported to the local contact, who reports to the manufacturer, and the competent authority of the country in which the user/patient is established.

Compliances and Standards

Human Care is an ISO 13485:2016 certified Swedish medical device company. The Quality Management System is in compliance with US 21 CFR part 820.

The product is CE marked in accordance with EU Directive 93/42/EEC (MDD) and/or EU

Regulation 2017/745 (MDR), as class I medical device.

The CE mark is on the product.

This product has been tested in accordance with ISO 10535.

Intended use

The distance strap is attached to the rail roller in the lift at one end and at the other end is the portable lift. The distance strap brings the portable lift at a reachable height for the care giver to transfer the lift to another room during the room-to-room transfer or when deattaching for transport to another room.

Human Care distance straps are compatible with our portable lifts, called Altair and Roomer S.

Technical specifications



Part no.	Name	Length	Hook
20124-10	Distance strap lifts	10cm/3,9"	2 hooks
20124-100	Distance strap lifts	100cm/45,5"	2 hooks
20124-110	Distance strap lifts	110cm/50"	2 hooks
20124-120	Distance strap lifts	120cm/54,5"	2 hooks
20124-140	Distance strap lifts	140cm/63,6"	2 hooks
20124-15	Distance strap lifts	15cm/5,9"	2 hooks
20124-160	Distance strap lifts	160cm/72,7"	2 hooks
20124-185	Distance strap lifts	185cm/84,1"	2 hooks
20124-20	Distance strap lifts	20cm/7,8"	2 hooks
20124-245	Distance strap lifts	245cm/111,4"	2 hooks
20124-25	Distance-strap lifts	25cm/9,8"	2 hooks
20124-30	Distance-strap lifts	30cm/11,8"	2 hooks
20124-35	Distance-strap lifts	35cm/13,8"	2 hooks
20124-40	Distance-strap lifts	40cm/15,7"	2 hooks
20124-45	Distance-strap lifts	45cm/17,7"	2 hooks

Part no.	Name	Length	Hook
20124-50	Distance strap lifts	50cm/19,7"	2 hooks
20124-55	Distance strap lifts	55cm/21,7"	2 hooks
20124-60	Distance strap lifts	60cm/23,6"	2 hooks
20124-65	Distance strap lifts	65cm/25,6"	2 hooks
20124-70	Distance strap lifts	70cm/27,6"	2 hooks
20124-75	Distance strap lifts	75cm/29,6"	2 hooks
20124-80	Distance strap lifts	80cm/31,5"	2 hooks
20124-85	Distance strap lifts	85cm/33,5"	2 hooks
20124-90	Distance strap lifts	90cm/35,4"	2 hooks
20124-95	Distance strap lifts	95cm/37,4"	2 hooks
20124S-15	Distance-strap lifts	15cm/5,9"	catch hook
20124S-20	Distance-strap lifts	20cm/7,8"	catch hook
20124S-30	Distance-strap lifts	30cm/9,8"	catch hook
20124S-50	Distance-strap lifts	50cm/19,7"	catch hook
20124S-80	Distance-strap lifts	80cm/31,5"	catch hook

Use

1. The distance straps are attached to the rail roller, see pictures with examples.

The connection should always be a combination of connection between a hook and a loop.

2. Define the right length of the distance strap:

All rail rollers should be equipped with distance strap (inspected when installed) to come down to a recommended working height from the ceiling.

If a rail roller with hook (20529) is used, the lift attaches directly to this.

Recommended working height

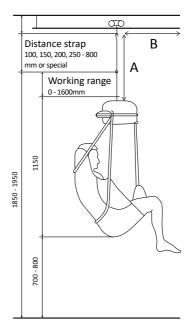
Recommended hook-up height approx. 1850-1900 mm from Roomer and approx. 1900-1950 mm for Altair.

NB: Shorter distance straps can be used to obtain greater lifting height if required.

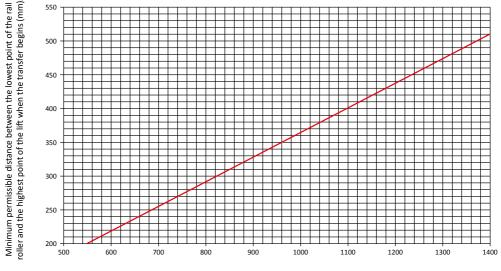
Distance straps must be chosen to enable safe and comfortable room-to-room transfer. If the ratio of the distance from the rail roller to the lift (A) and the distance between transfer points (B) is to great, it is possible that the unloaded lift belt will not be released (Roomer only).

NB: To ensure comfortable transfers, we recommend a maximum distance of 800-900mm between the transfer points. If a greater distance is required, this should be tested before putting the system into use.





Distance strap

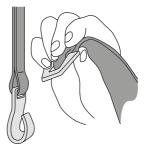


Distance between transfer points (mm). Distances beyond the scope of the diagram are not allowed.

The diagram shows the minimum permitted distance between the hoist and rail roller (A) at different distances between the transfer points (B).

3. Suspending the lift

Place the lift on a suitable surface and feed out belt by gently pulling out the belt while at the same time pressing the 'down' button on either the hand control or secondary panel of the lift. Hook the lift belt onto the distance strap so that it is held firmly in position. The loop of the lift belt is approaching the hook in an angle of 140-160 degrees as shown in the illustration. Ensure the lift belt is firmly in place before use.



Inspection

Annual inspection – The lift and the related components must be inspected at least once per year by a qualified technician certified by Human Care.

Monthly Inspection – Check the complete lifting system for damage or wear.

Daily Inspection – Always inspect the lift for visible signs of damage before use. Ensure the lift is correctly mounted on the distance strap or rail roller. Always check slings, distance straps and belts for signs of wear before use. Do not use if wear is evident.

Visual inspection:

When lifting the strap in vertical and upwards direction, the connection should stay in place, meaning that the hook is not leaving the loop. The hook and loop are not detached when lowering the lift again. It should only be possible to detach the distance strap by having the metal parts diagonal at a angle of 140-160 degrees.



Yearly inspection by technician

Measurement:

The hook should have an opening of 5,1 mm. the acceptable distance is between 4-6 mm.

Product lifetime

The product's expected lifetime is three (3) years, if the product is used as intended and maintained according to the manufacturer's instructions, depending on the intensity of use and maximum load applied during use. If the product label is no longer legible, the product should be discarded.

Product label

The product label contains information about the product and is located on the back side of one of the hooks.

Symbols on the product and the product label:

 CE marking

 Maximum user weight

 Manufacturing date

 SN

 Product serial number



HUMAN CARE SWEDEN (HQ)

Årstaängsvägen 21B 117 43 Stockholm Phone: +46 8 665 35 00 Fax: +46 8 665 35 10 Email: info.se@humancaregroup.com

HUMAN CARE CANADA

10-155 Colonnade Road Ottawa, ON K2E 7K1 Phone: +1 613 723 6734 Fax: +1 613 723 1058 Email: info.ca@humancaregroup.com

HUMAN CARE UNITED STATES

8006 Cameron Street, Suite K Austin, TX 78754 USA Phone: +1 512 476 7199 Fax: +1 512 476 7190 Email: info.us@humancaregroup.com

HUMAN CARE NEDERLAND

Elspeterweg 124 8076 PA Vierhouten Phone: +31 577 412 171 Fax: +31 577 412 170 Email: info.nl@humancaregroup.com

www.humancaregroup.com



